

ROY COOPER • Governor

MANDY COHEN, MD, MPH • Secretary

MARK T. BENTON • Assistant Secretary for Public Health

Division of Public Health

Developed by the North Carolina Division of Public Health, Communicable Disease Branch

Lyme Disease Surveillance Summary from 2015—2020

Background

Lyme disease is a bacterial infection caused by *Borrelia burgdorferi*, and is transmitted to humans and animals through the bite of infected *Ixodes scapularis* (blacklegged) ticks. Symptoms of Lyme disease include fever, headache, fatigue, and a characteristic bull's-eye rash called erythema migrans (EM). If left untreated, infection can spread to the joints, heart, and nervous system. Diagnosis is based on the presence of symptoms, clinical findings (like an EM rash), exposure to ticks, and serological testing. Most cases of Lyme disease are effectively treated with antibiotics.

Symptomology

Early signs of Lyme disease include fever, chills, headache, fatigue, muscle and joint aches, swollen lymph nodes, and EM rash. It is important to note that an EM rash only occurs in 70—80% of patients, and can take up to 30 days to appear. Untreated Lyme disease can cause a variety of symptoms including severe headaches and neck stiffness, additional EM rashes, arthritis with severe joint pain and swelling, particularly in the knees and other large joints, facial palsy and heart conditions associated with Lyme carditis.

Epidemiology

National

Reported cases of Lyme disease are centered in the Northeast and upper Midwest of the United States, with 15 states designated as high incidence states: Connecticut, Delaware, Maine, Maryland, Massachusetts, Minnesota, New Hampshire, New Jersey, New York, Pennsylvania, Rhode Island, Vermont, Virginia, West Virginia, and Wisconsin. The reported average incidence rate of Lyme disease between 2013—2016 was 8.1 **confirmed** cases per 100,000 residents, with incidence rates of the highest states reaching >50 cases per 100,000. The reported national incidence rate in 2019 was 7.1 **confirmed** cases per 100,000 residents. ²

North Carolina

In North Carolina, the reported number of confirmed and probable cases of Lyme disease has increased over the past five years. The highest incidence of Lyme disease in 2020 is largely clustered to the northwestern portion of the state, particularly in Ashe, Alleghany, Buncombe, Madison, Mitchell, Surry, Wilkes, and Yancey counties. The 5-year reported average incidence rate of Lyme disease in North Carolina between 2015—2019 was 2.67 **confirmed and probable** cases per 100,000 residents, which is significantly lower than the national average. The estimated incidence of Lyme disease in 2020 was 2.59 **confirmed and probable** cases per 100,000 residents (2019 population data). The decline in Lyme cases in 2020 may be linked to the large number of events that were closed as "suspect." Suspected events occur when a patient has a positive laboratory test, but no accompanying clinical data can be gathered.

Diagnosis

Lyme disease can be physician diagnosed based on the symptoms outlined above, a history of tick exposure and serological testing. Serological tests are effective when used correctly. A positive two-tier test, defined as a positive or equivocal enzyme immunoassay (EIA) or immunofluorescent assay (IFA) followed by a positive Immunoglobulin M^1 (IgM) or Immunoglobulin G^2 (IgG) western immunoblot (WB) can help to determine active infection. Lab tests are not recommended for patients who do not have symptoms of typical Lyme disease.

Prevention

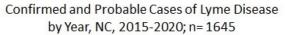
Reducing exposure to ticks is the best defense against Lyme disease. There are a number of methods that can be used to prevent tickborne illness:

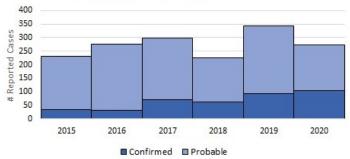
- Wear permethrin treated clothing (0.5%) when exploring the outdoors.
- Use EPA registered insect repellents containing DEET or picaridin to deter ticks.
- Avoid ticks in wooded/brushy areas with high grasses and leaf litter by walking in the center of trails.
- Check clothing and skin for ticks you may have encountered while outdoors; shower soon after returning indoors.

Case Demographics (Confirmed and Probable)							
	5 Year Avg (2015-19)		2020				
Sex	No. of Cases	% of total	No. of Cases	% of total			
Male	134	48.7%	130	47.8%			
Female	141	51.3%	142	52.2%			

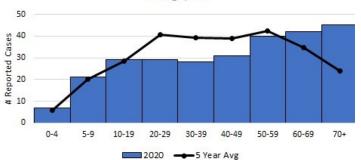
	5 Year Avg (2015-19)		2020	
Race	No. of Cases	% of total	No. of Cases	% of total
White	133	52.0%	165	60.7%
Black or African Amer.	9	3.5%	5	1.8%
Asian or Pac. Islander	1	0.4%	2	0.7%
Amer. Indian or Alaskan	0	0.0%	0	0.0%
Other	2	0.8%	2	0.7%
Unknown	111	43.4%	98	36.0%

Hispanic	5 Year Avg (2015-19)		2020	
Ethnicity	No. of Cases	% of total	No. of Cases	% of total
Yes	5	2.04%	4	1.5%
No	133	50.19%	153	56.3%
Unknown	127	47.92%	115	42.3%





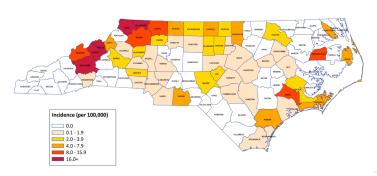
Confirmed and Probable Lyme Disease Cases by Age Range, NC



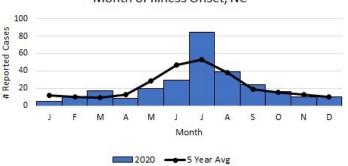
Geographic Distribution

Cases by Age

Confirmed and Probable Incidence of Lyme Disease Cases by County of Residence, NC, 2020



Confirmed and Probable Lyme diseases cases by Month of Illness Onset, NC



¹These data are based on a national surveillance data found at: https://www.cdc.gov/mmwr/volumes/64/wr/mm6453a1.htm?s cid=mm6453a1 w

²CDC Lyme Disease Data Tables: https://www.cdc.gov/lyme/stats/tables.html

³CDC Case Definition for Lyme Disease: https://wwwn.cdc.gov/nndss/conditions/lyme-disease/case-definition/2017/